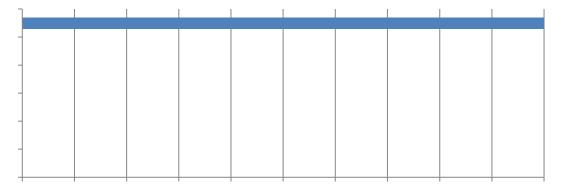
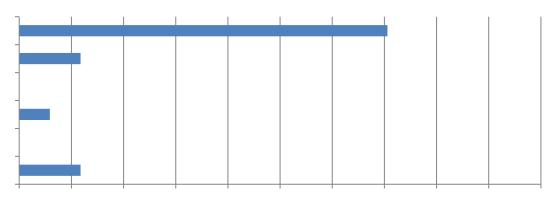
## 2024 Work Zone Awareness Survey Results

| 1. In the past 12 months, how many crashes involving a motor vehicle have occurred at a highway work zone wher your firm operates? (18 Responses) |
|---|
| 2. How many construction workers were injured in these crashes? (16 Responses)  |
| 3. How many drivers or passengers were injured in these crashes? (10  |

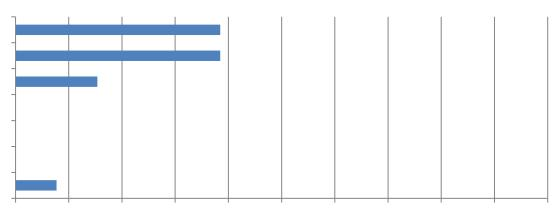
4. How many construction worker fatalities resulted from these crashes? (19 Responses)



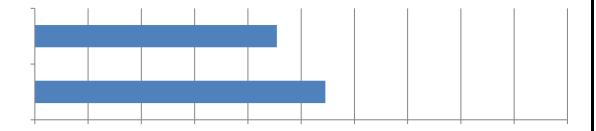
5. How many driver or passenger fatalities resulted from these crashes? (17 Responses)



6. How many days have your firm's projects been delayed because of these crashes? (13 Responses)

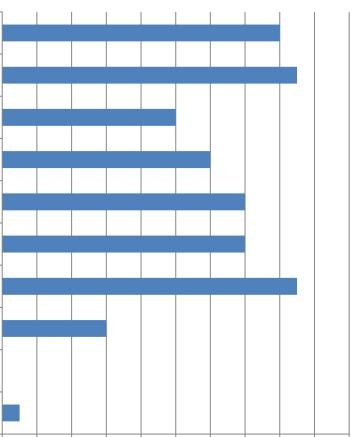


7. Have work zone crashes affected your ability to hire and attract new workers into the industry? (11 Responses)

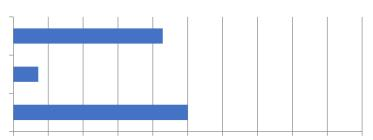


| 8.   | How much of a risk are highway work zone crashes now compared to one year ago? (19 Responses) |  |
|------|---|--|
|      |   |  |
|      |   |  |
|      |   |  |
| 9. ' | Vhy do you think  |  |
|      |   |  |
|      |   |  |
|      |   |  |
|      |   |  |
|      |   |  |
|      |   |  |
|      |   |  |
|      |   |  |
|      |   |  |
|      |   |  |
|      |   |  |

12. Would any of these measures help reduce the number of highway work zone crashes, injuries and/or fatalities? (20 Responses)



13. Has the frequency of work zone crashes when performing night work changed from a year ago? (14 Responses)



14. If you answered yes, what do you attribute this to? (6 Responses)

