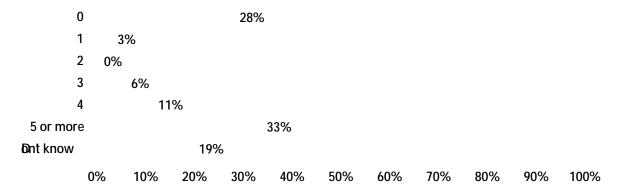
2018 Work Zone Awareness Survey Results

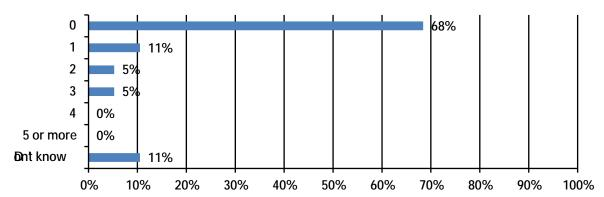
Texas Results

Total 36 responses; Responses varied for some questions. Percentages are based on responses to each question and may not sum to 100 due to rounding (total specified in some questions).

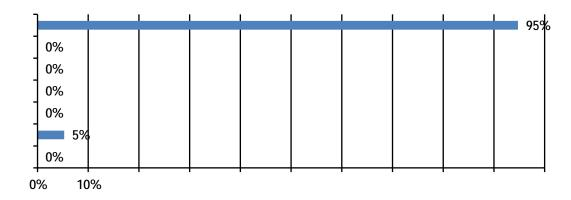
1. In the past 12 months, how many crashes involving a motor vehicle have occurred at a highway work zone where your firm operates? (36 Responses)



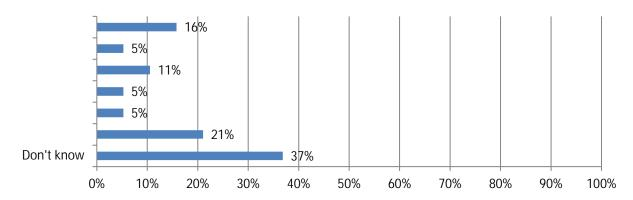
2. How many construction workers were injured in these crashes? (19 Responses)



3.



4. How many drivers or passengers were injured in these crashes? (19 Responses)



5. How many driver or passenger fatalities resulted from these crashes? (19 Responses)

6. How many days have your firm's projects been delayed because of these crashes? (19 Responses)

7. In your opinion, how much of a risk are highway work zone crashes now compared to a decade ago? (36 Responses)

8. Would any of these measures help reduce the number of highway work zone crashes, injuries and/or (some respondents marked multiple answers) (36 Responses)	fatalities?
9.	